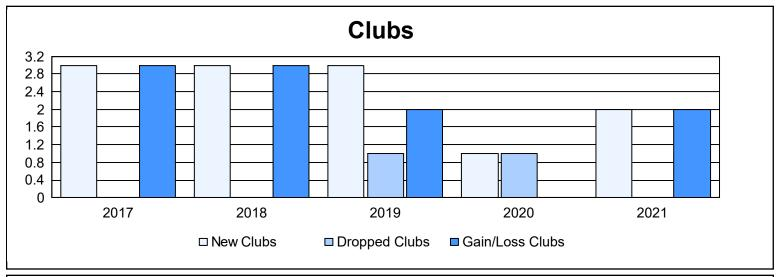
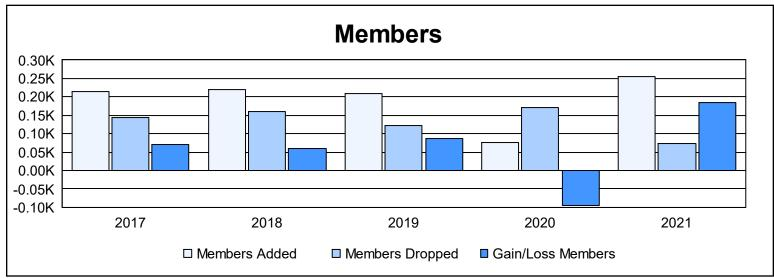
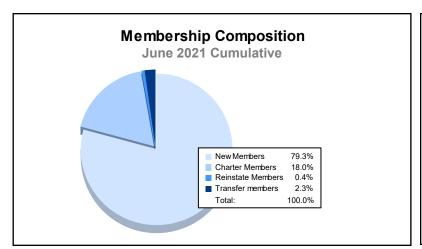
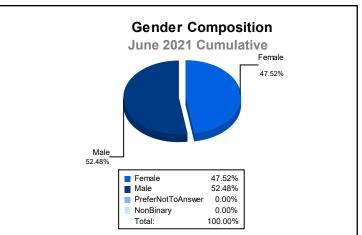
District T 4 As of June 2021 Cumulative

Year	New Clubs	Dropped Clubs	Gain/ Loss Clubs	New Members	Charter Members	Reinstate Members	Transfer Members	Total Member Added	Total Members Dropped	Gain/ Loss Members
2016-2017	3	0	3	134	66	6	8	214	144	70
2017-2018	3	0	3	129	67	24	1	221	160	61
2018-2019	3	1	2	135	66	3	5	209	121	88
2019-2020	1	1	0	55	19	1	1	76	170	-94
2020-2021	2	0	2	203	46	1	6	256	72	184
Average	2	0	2	131	53	7	4	195	133	62









MBR0065 Page 2 of 2 11/15/2021 2:31:48AM